<u>Tata Consultancy Services (TCS) Hiring for B.A, B.Com & B.B.A Students</u> (Year of Passing Graduation - 2025)

| Recruitment Event | Last date for registration | Test Date | Test Mode |
|--|----------------------------------|--|--|
| TCS BPS Hiring 2025 (Graduating Bath of 2025) | 25th January, 2025 (Saturday) | Will be confirmed by TCS Recruitment Team to eligible students | In-Center (TCS Physical Center) Examination |

STUDENTS ARE ADVISED TO READ THE PRESENT NOTICE THOROUGHLY and, ALSO REFER TO THE TCS WEBSITE &
READ THE REGISTRATION HANDBOOK ATTACHED with the present Notice BEFORE STARTING THE REGISTRATION
PROCESS

Eligibility

Eligible Students: 2025 Year of Passing Graduates from B.Com (Hons &Gen), B.A (Hons &Gen) and B.B.A (Hons)

TCS WEBSITE for IMPORTANT INFORMATION: https://www.tcs.com/careers/india/tcs-bps-hiring-batch-2025

Steps for Registration – LAST DATE : January 25, 2025

Some Additional Information for the Students (you need to mention the following in the FIRST STEP of Filling up the FORM in the TCS PORTAL):

1. You MUST CREATE your DT/CT Reference Number FIRST from the TCS Portal failing which you will not be able Proceed further

2. Source Type : DIRECT

3. College Name & Source : BARRACKPORE RASTRAGURU SURENDRANATH COLLEGE

4. Category : BPS

5. Highest Qualification : Bachelor of Arts / Bachelor of Commerce / B.B.A etc (Year of Passing 2025)

6. Percentage of Class 10 & 12 : Please follow your Marksheet of Class 10 & 12

7. Percentage of Graduation : Please Calculate the PERCETANGE (Total Percentage of all Subjects in Graduation – as per Graduation Marksheets received till date) please DO NOT PUT SGPA if the option is not available

ENTIRE REGISTRATION - Step 1 to Step 6 - SHOULD BE DONE FROM DESKTOP or LAPTOP ONLY

Registration HANDBOOK / MANNUAL attached with the PRESENT NOTICE

Step 1. Logon to the TCS Nextstep Portal (from DESKTOP or LAPTOP only): https://nextstep.tcs.com/campus/#/

Step 2. Details in Application Form

- It is mandatory to update:-
 - Name as per Aadhaar card
 - Date of birth as per Aadhaar card.

- Please ensure that the details have been updated correctly before submission.
- Incorrect details submitted may lead to disqualification of your candidature.

Step 3. Registration - Apply for TCS BPS hiring process.

Scenario A. If you are a registered user, kindly login and proceed to complete the application form.

Upon submission, kindly click on 'Apply for Drive'.

Scenario B. If you are a new user, kindly click on 'Register Now', choose category as 'BPS' and proceed to fill in your details. Submit your application form and click on 'Apply for Drive'.

Important: Please ensure that the details in the TCS Application Form are complete and accurate.

<u>Step 4.</u> Select your mode of test (In-Centre) and choose your preferred test centre & then click on 'Apply'. Please Note, test centre once chosen cannot be changed.

Step 5. To confirm your status, check 'Track Your Application'. The status should reflect as 'Applied for Drive'.

Step 6. After completing ALL THE PROCESS at the TCS PORTAL (Step-1 to Step-5) the student MUST FILL UP THE Google Form: https://forms.gle/QWozZT31tNniTwjb9

LAST DATE : January 25, 2025

<u>In case of queries students can come at the Centre for Career Development & Placement Cell, BRSNC</u> (at Science Campus) on working days of college (Monday to Saturday – 12:00 Noon to 400 PM)

Please note that this is an Online Portal of Tata Consultancy Services (TCS). All the necessary authority and decision regarding the entire Recruitment Process rests upon the sole discretion of the Recruiter (TCS Recruitment Team).

Sd/ Principal Barrackpore Rastraguru Surendranath College







Handbook for Candidate Registration

Log In to NextStep Campus Portal

Registration Page

Candidate Log

Application Form

- Personal Details
- Academic and Work Experience Details
- Other Details
- Application Form Preview and Declaration

Experience certainty.



Logging on to the



Campus Portal





Select Category

You have a choice to apply for IT or BPS. Please note that you can register with us under only one category and registering in incorrect category may lead you to repeat the entire registration process

Choose **BPS**



Information Technology

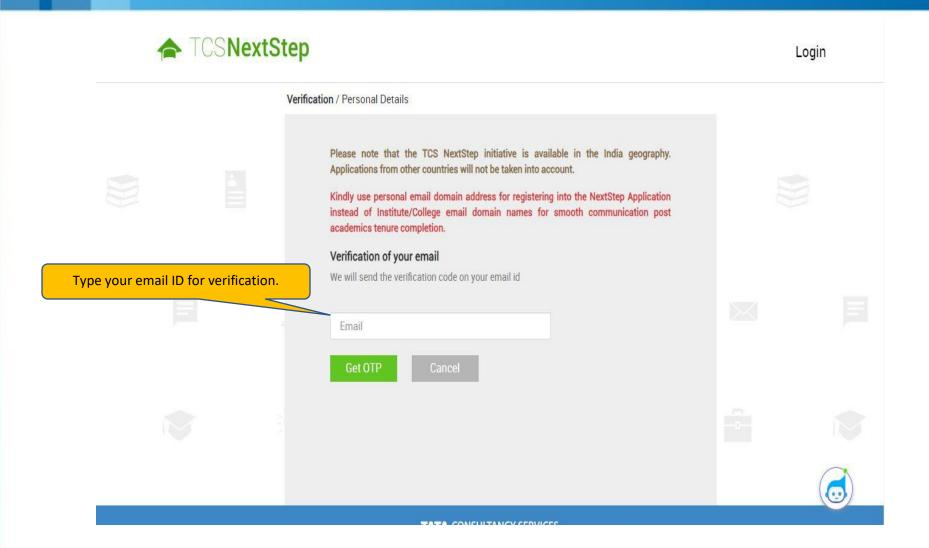


Business Process Services



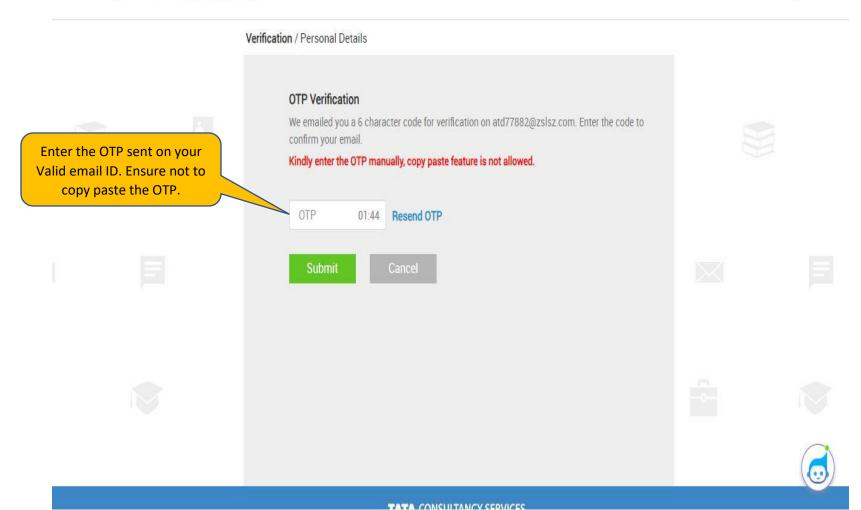


★ TCSNextStep - Registration Page





Login





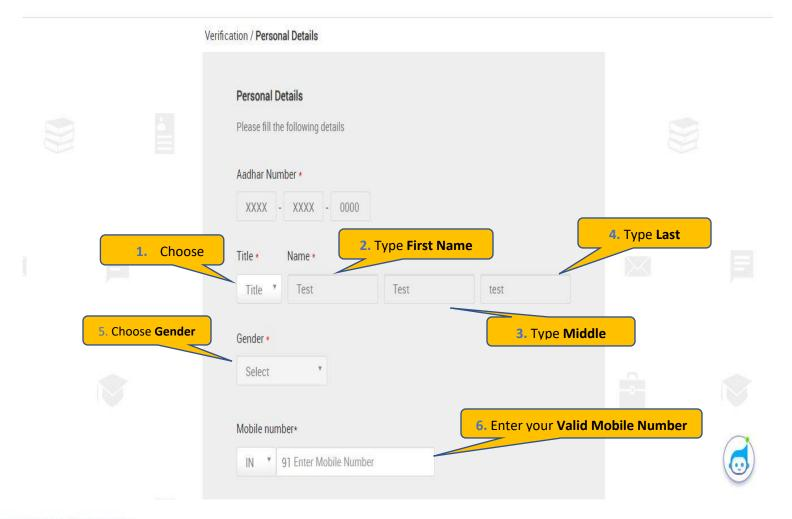
Read the Privacy and Agreement Terms, **tick** on the checkbox and click on "**Proceed.**" Please fill the following details as per Aadhar Card for authentication purpose. Aadhar Number (last 4 digits) * Ensure to enter the correct last 4 digits as per your Aadhar XXXX - XXXX -Name * Enter your name as per Aadhar Card. Middle Surname* First* Enter your DOB as per your government Date of Birth * Month Year ☐ I agree to NextStep Privacy Notice

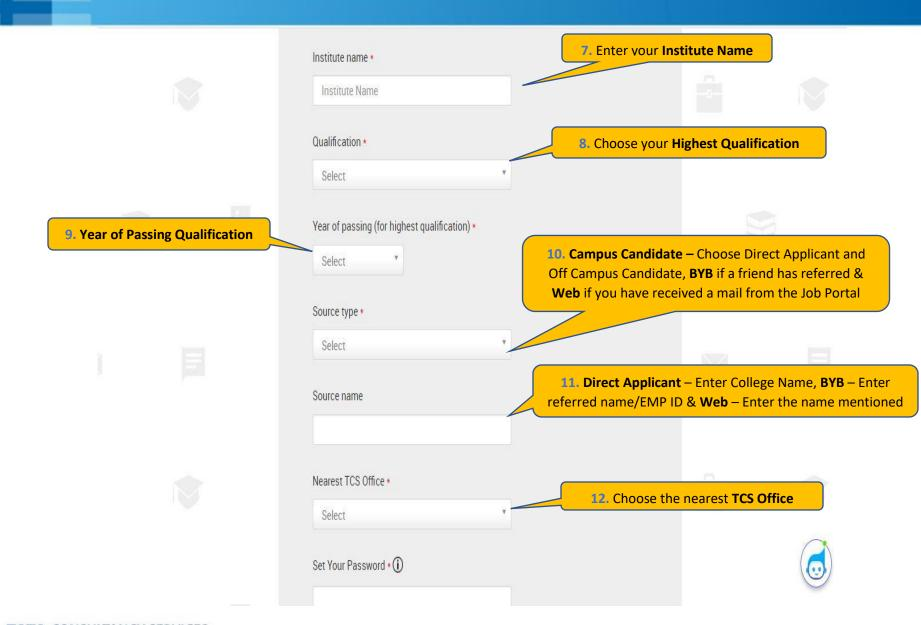
It is **Important/Mandatory** to update your **Aadhar Number, Name, Date of Birth** as per Aadhar Card. Please ensure the details are updated correctly without any error.

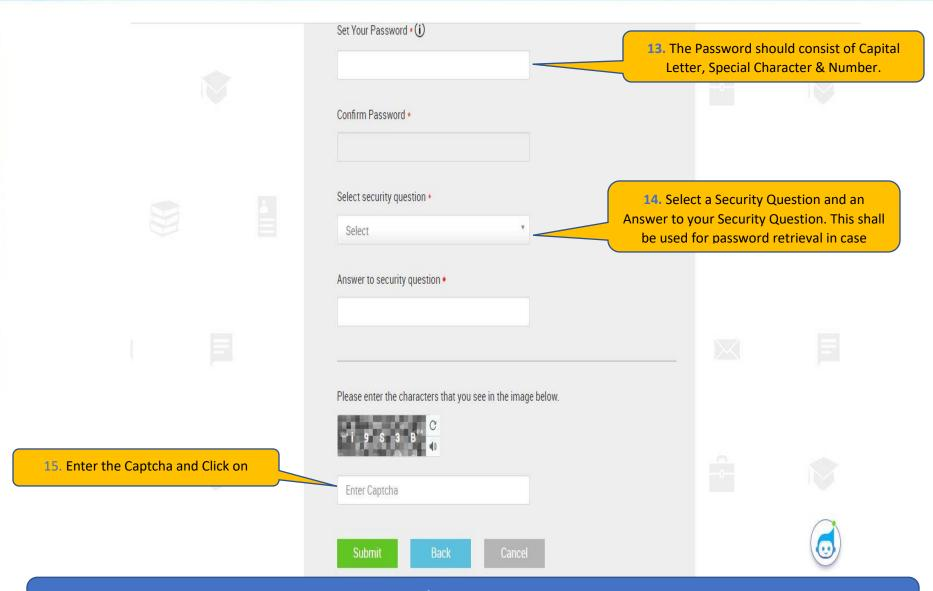
Login



Login







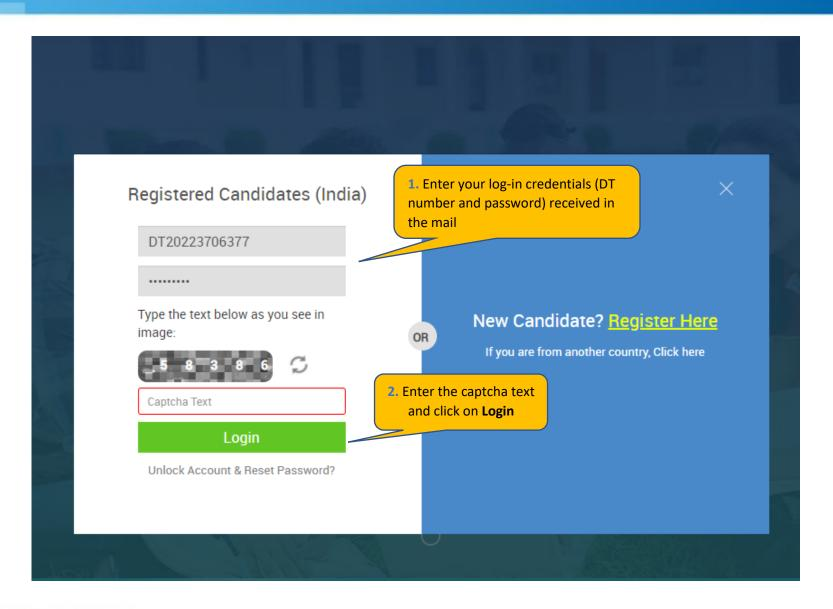
On Clicking SUBMIT, you will receive a CT/DT Reference Number which shall be used for further correspondence with regards to your candidature at TCS.

Experience certainty.





- Candidate Log-In



TATA CONSULTANCY SERVICES





3. Click on **Application**



Application Form

Campus Commune

Track My Application

How To Apply

WELCOME SHRUTI SONAWANE (DT20223706377)

↑ Home Help & Support Change Password Contact Us U Logout

TCS NextStep Portal



Welcome aboard on TCS NextStep portal!

TCS NextStep Portal is the first step connecting you with TCS, Asia's leading IT services Company. A single platform that addresses all your needs interactively and simplifies the communication process, this Portal will help you in your transition from being a student on campus to exploring a dynamic career path with TCS.

From keeping you updated on TCS initiatives to answering your queries and helping you explore a world of opportunities, TCS NextStep helps bridge the distance in your journey to becoming a TCSer.

So, go ahead! Explore opportunities. Experience Certainty.

Application Form

Personal Details

Academic and Work Experience Details

Other Details

Application Form Preview and Declaration

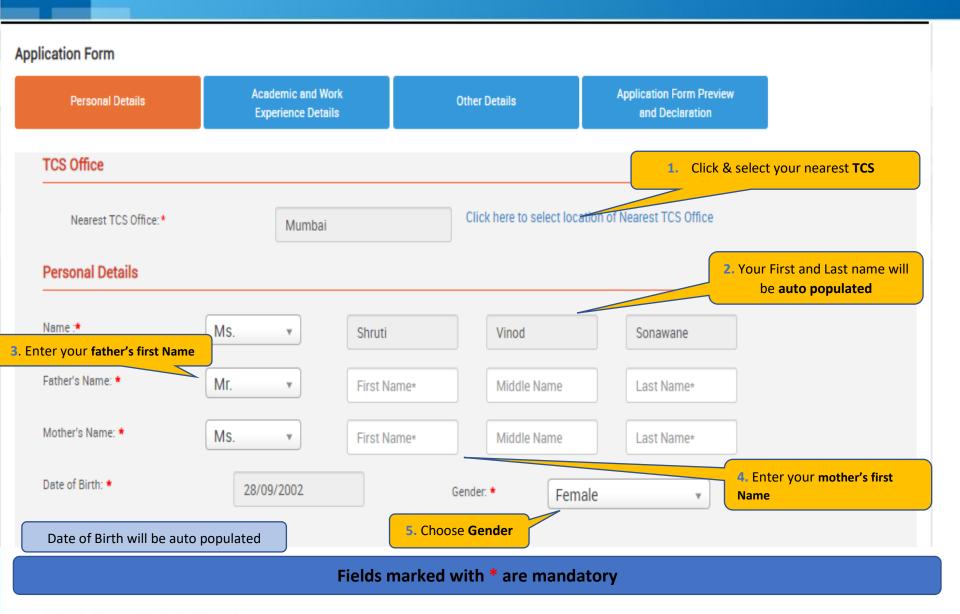
IMPORTANT INSTRUCTIONS

- 1. The form is divided into following four sections. It is mandatory to enter details in all four sections.
 - Personal Detail
 - Academic and Work Experience Details
 - Other Details
 - · Form preview and declaration
- Fields marked with "*" in these sections are mandatory.
- 3. To save the details and navigate to the next field/screen, click 'Save and Continue'.
- 4. To submit the form, click 'Submit Application Form' in 'Form Preview and Declaration' section.
- Please review the details properly before submitting the form to avoid errors. You can use the Application Form preview feature after filling in all the mandatory fields. In case you wish to edit any details, you can navigate to the relevant section and edit the same.
- Click 'Save' after editing any details in the form. To submit the form with the updated details, click 'Submit Application Form'. Please note that if you do not submit the form after editing any details, the details will not be saved.
- 4. Read important instructions above and click on start filling the form

Start Filling the Form



NextStep - Application Form – Personal Details



| Permanent Address | | o. Em | er all manuacory decails – Hous | se No, Area/Landmark, Country, City, State and Pin co |
|--|-------------------------|------------|------------------------------------|--|
| House No./ * Apartment Name/ Block No.: | | | | |
| Road/Street/Lane: | | | Area/Landmark: * | |
| Country: * | Type to filter | • | State: * | |
| City: * | 1 | -2- | Pincode: * | |
| Are the premanant and F | Present Address same? * | ○ Yes • No | _ | 7. If your permanent address is different that the present address, click on NO , and enter |
| House No./ * Apartment Name/ | | | - | your present address below |
| load/Street/Lane: | | | Area/Landmark: * | |
| ountry: * | Type to filter | • | State: * | |
| ity: * | | | Pincode: * | |
| ontact Details | | 8. Emai | | Enter your Residence Phone Number and Cell |
| mail ID: * | pranav.j@aol.co.uk | | Alternate Email ID: | |
| Telephone(R): * | | | Mobile No.: | |
| The second of th | ontinue | 9. Once de | one, click on Save and Co r | ntinue to |
| ave Save and Co | | | | |

Experience certainty.

Experience certainty.



NextStep

Application Form

Personal Details

Academic and Work

Experience Details

Other Details

Application Form Preview
and Declaration

Instruction *

Highest Qualification Category Details

Graduate *

XII Grade Equivalent Diploma *

X Grade *

Any Other Qualification*

Work Experience Details

Declaration *

Continue

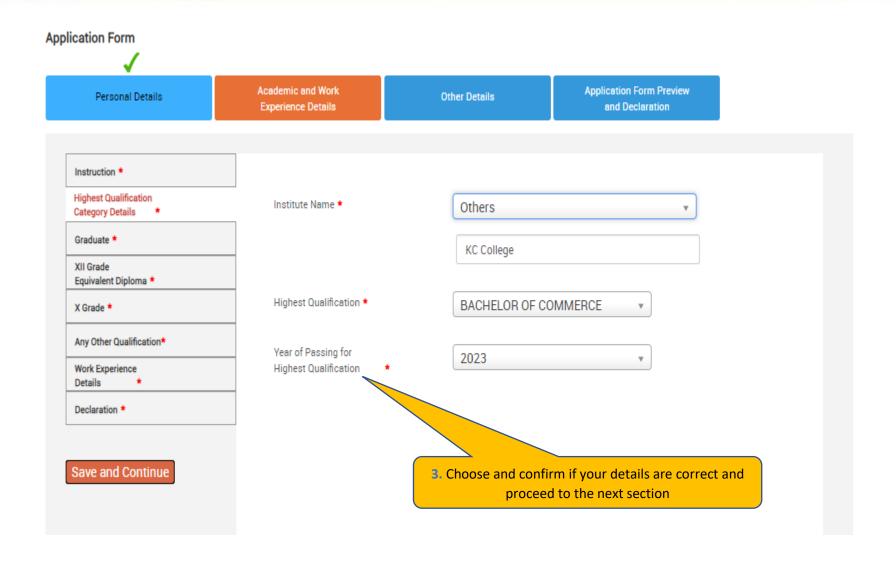
Academic Instructions:

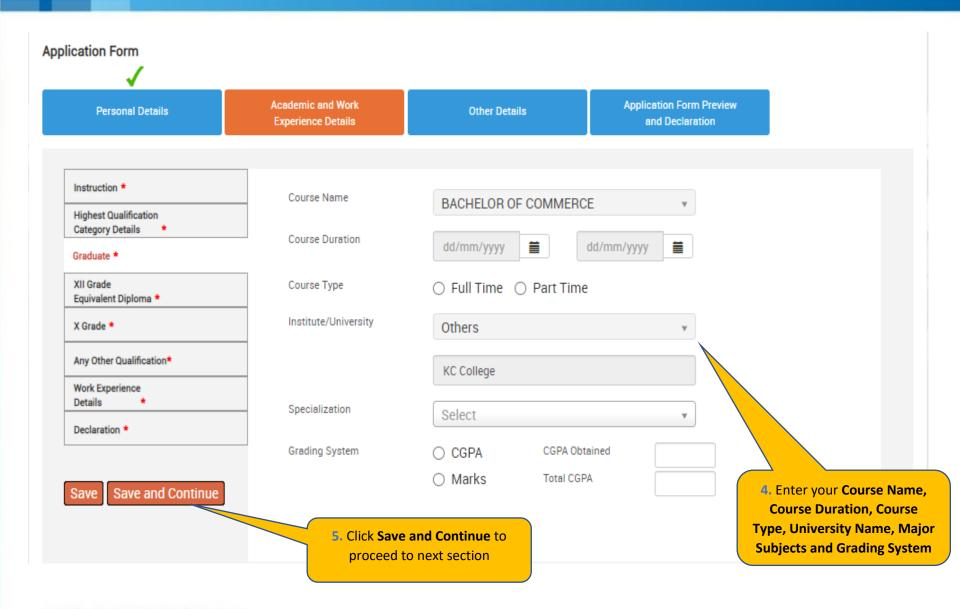
- "Marks/CGPA Obtained" denotes Total Marks/CGPA secured by you in ALL* subjects in all semesters in the first attempt.
- "Total Marks/CGPA" denotes total of maximum marks in ALL* subjects in all semesters in the first attempt. *ALL
 implies that all subjects mentioned on the marksheet (including languages, optional subjects etc) should be
 taken into consideration for calculating the obtained/total marks/CGPA.
- Marks/CGPA obtained during the normal duration of the course only will be considered to decide on the eligibility.
- 4. Verify your marks after entering, as it is a part of the selection criteria.
- 5. Please mention only your XII duration in XII Grade details . Pls do not add the XI duration in the same.

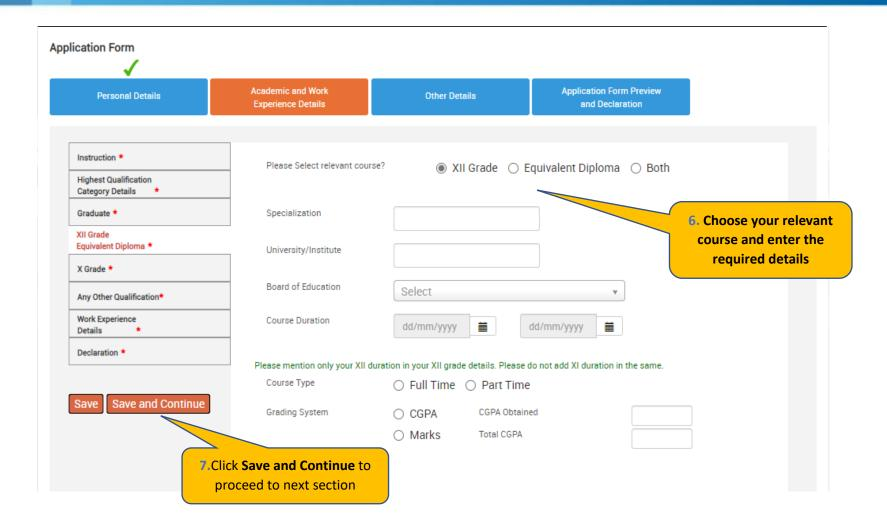
2. Use the side bar to navigate within different sections

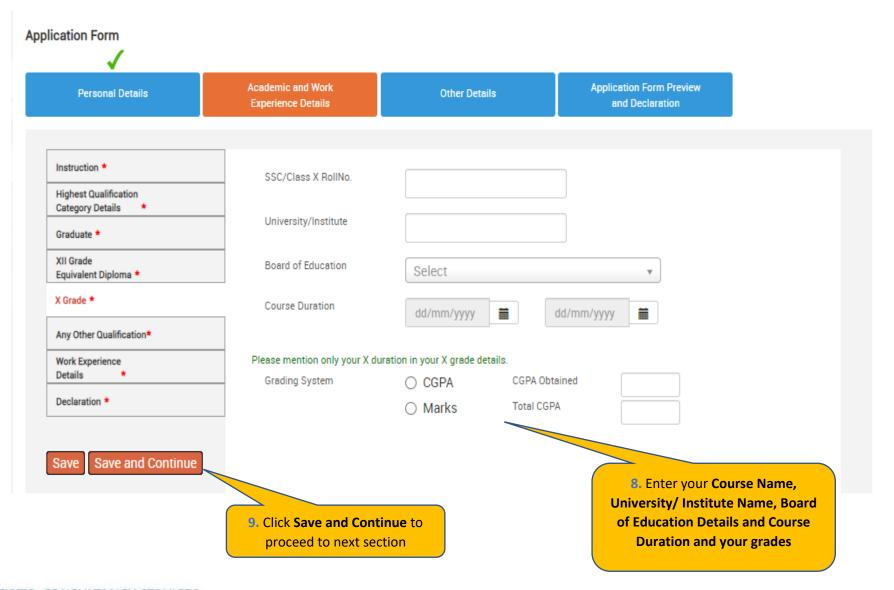
1. Read the instructions before you start filling your application form

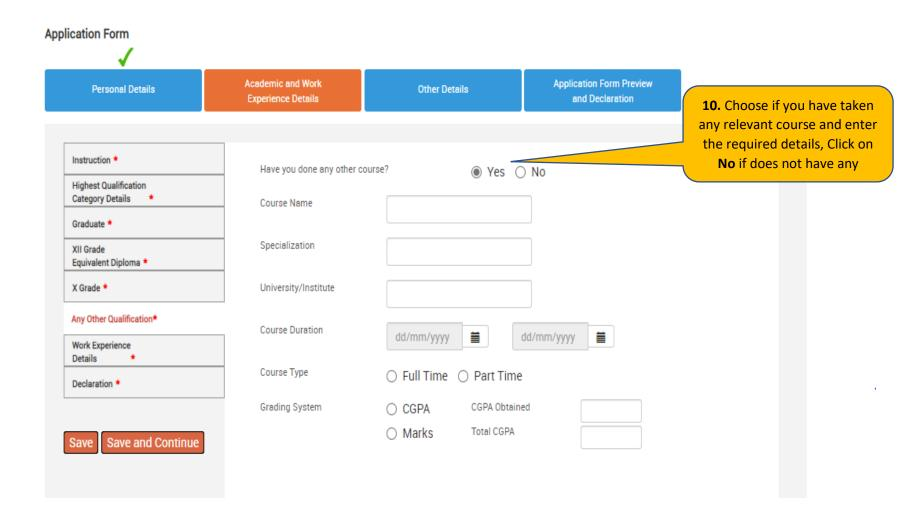
Fields marked with are * mandatory

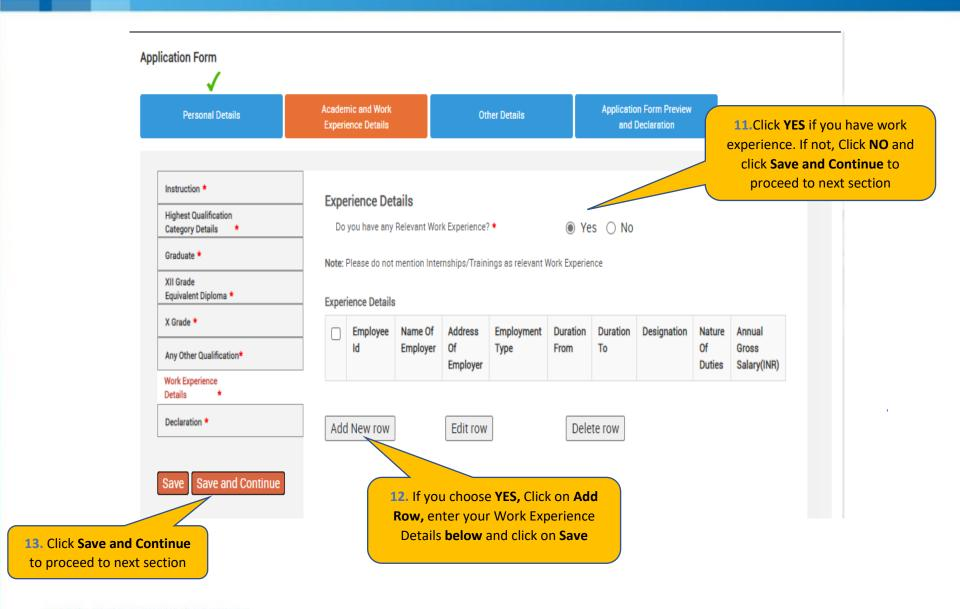


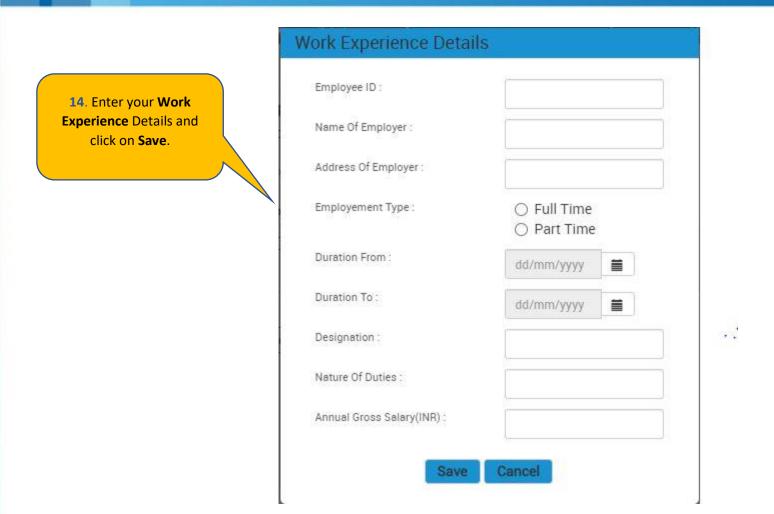


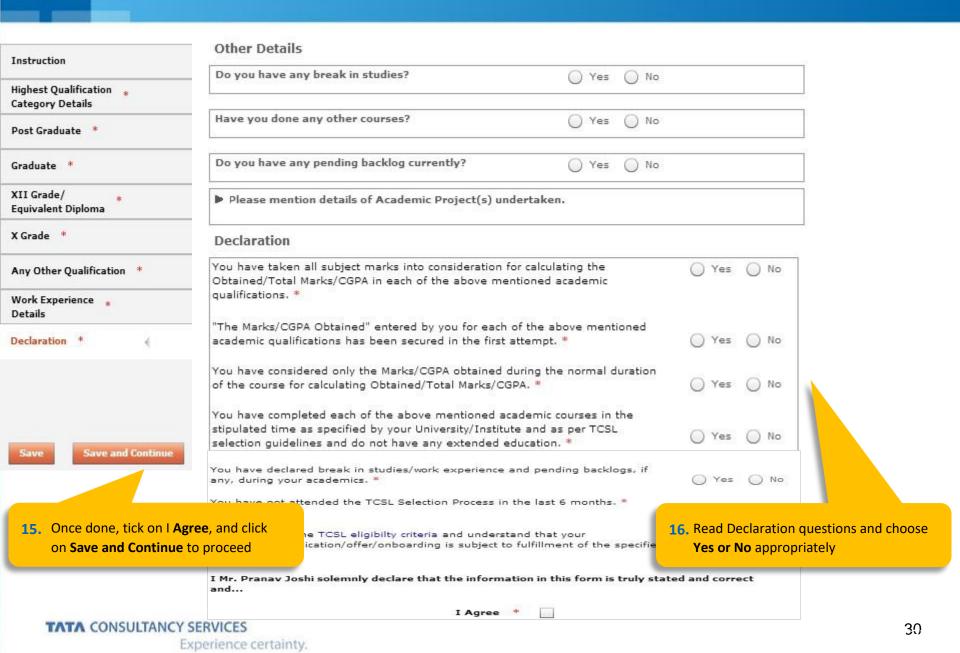








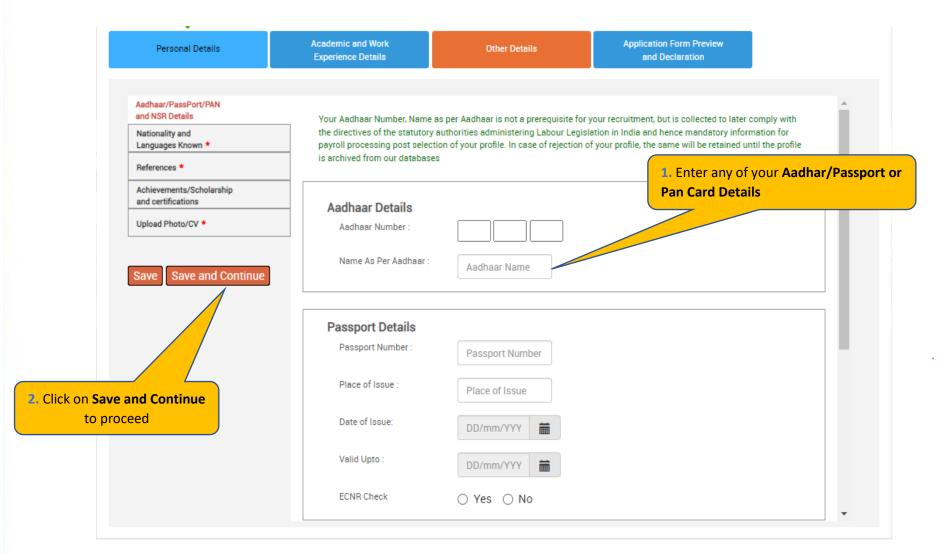




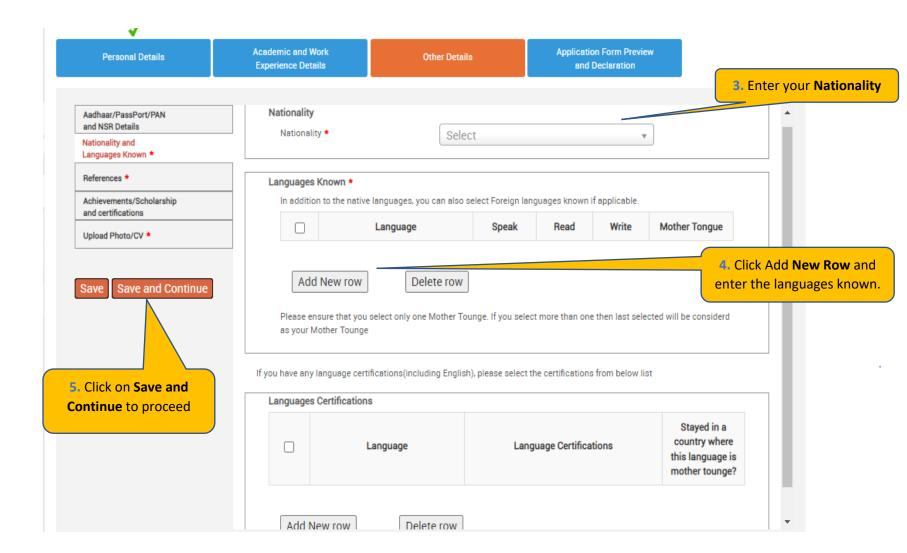


NextStep Application Form – Other Details

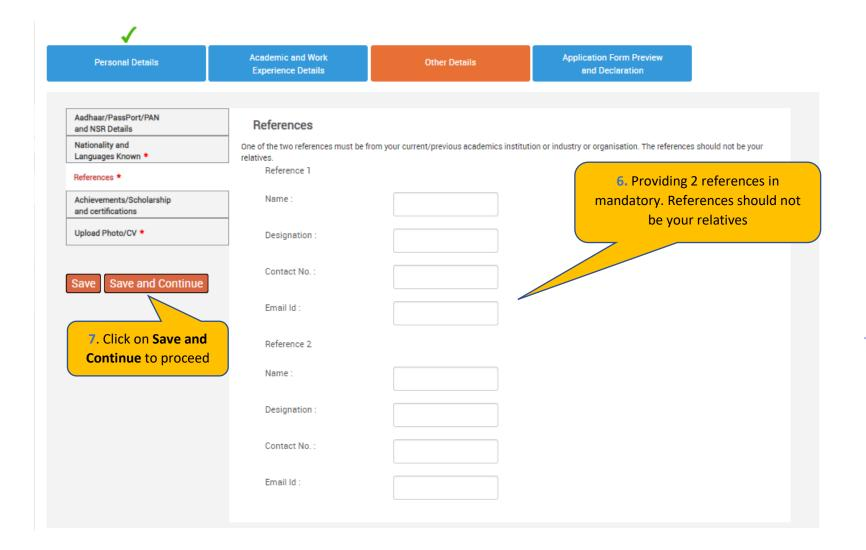
Application Form – Other Details



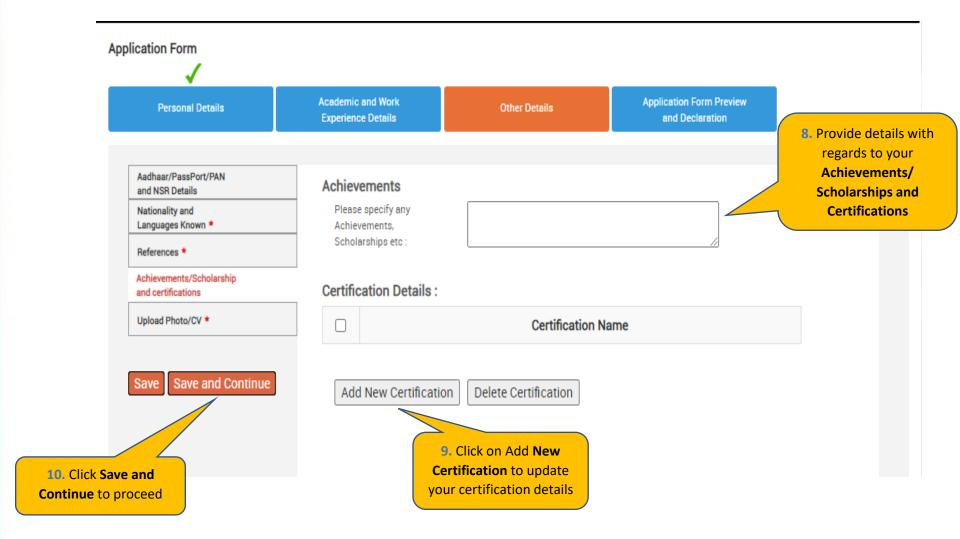
Application Form — Other Details



Application Form – Other Details



Application Form — Other Details



Application Form – Other Details

Personal Details

Academic and Work Experience Details

Other Details

Application Form Preview and Declaration

| Passport/PAN/NSR Details | Smart Card Details | | |
|--|---|---|-----------------------------------|
| Nationality and * Languages Known | (Smart card is your TCS identity card | which will be handed over to you | once you join the company.) |
| References * | Kindly follow the below mentioned st 1. Upload your recent passport size of (Dimension: 35 mm*35mm. Format) | olor photograph. | |
| Achievements/Scholarships and Certifications | The photograph must be formal, w You should look straight into the c | rith a white/off white background amera and your head should not b | be titled in the photograph. |
| Upload Photo/CV * | Click on the Browse button to sear will be uploaded and displayed to you | | tograph is stored. The photograph |
| 11. Read the Smart Card guidelines, enter your Name as to be printed | Please provide the below details care selected to TCS. | fully as they will be printed on yo | ur TCS identity card if you get |
| on the smart card choose your Blood Group and Upload your photo and CV | Name * (as to be printed on the smart card) | First Name * (Max 15 Character) | Last Name (Max 15 Character) |
| Save Save and Continue | Blood Group * | Type to filter ▼ | |
| | Upload Photo * | Browse | and Upload |
| 12. Click Save and Continue to | Upload CV * | Brows | e and Upload |

Please ensure the file format is of the following types, .pdf,.doc,.docx,.txt,.rtf (max 500KB)

Experience certainty.





Application Form – Application Form Preview and Declaration

Personal Details

Academic and Work **Experience Details**

Other Details

Application Form Preview and Declaration

Application Form Preview

Click on the Application Form Preview link to view Application Form filled by you.

Please note that you can preview the form only after filling up all the mandatory fields in the form

Kindly confirm your details, as details entered by you would be considered for your final evaluation.

You can edit any information (except name, email ID, date of birth, gender, SSC roll number and mother's maiden name) by navigating to respective section before final submission of the Application Form.

Application Form preview

1. Preview the Application Form, Read the **Declaration**, tick **I Agree**, enter place, and click on **Submit Application Form**

Declaration

Have you appeared for TCS Tests/Interviews earlier? If yes kindly furnish details (i.e. date, place, Position applied for and final results):

Yes No

TCS Terms and Conditions

In connection with my application to render services to Tata Consultancy Services Ltd (the "Company"), I hereby agree as follows: I certify that the information furnished in this form as well as in all other forms filled-in by me in conjunction with my traineeship is factually correct and subject to verification by TCS including Reference Check and Background Verification.

I accept that an appointment given to me on this basis can be revoked and/ or terminated without any notice at any time in future if any information has been found to be false, misleading, deliberately omitted/ suppressed.

I Agree *

Date:

Place: *

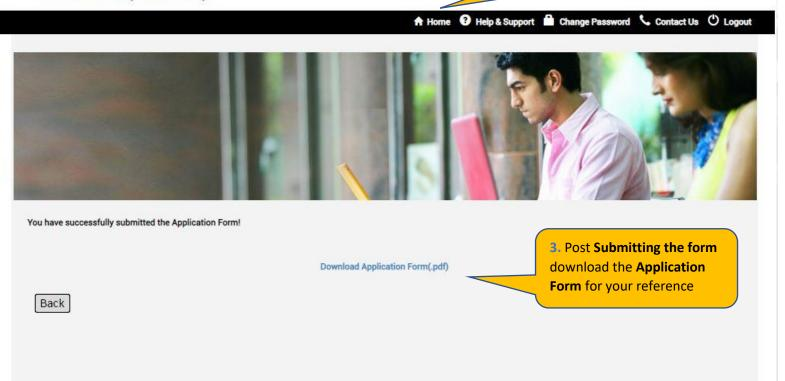
Submit Application Form

TCS is an equal opportunity employer that aims to integrate global diversity and inclusion at each level within our organization. Hiring decisions are solely made on the capability of an individual to perform a role. Any personal details like gender, age and nationality that may be provided by you during the course of application or selection process will be used for administrative records and all qualified applicants will receive consideration for employment without regard to this information.



2. Click on **Home** post downloading the application form

WELCOME SHRUTI SONAWANE (DT20223706377)





★ TCSNextStep

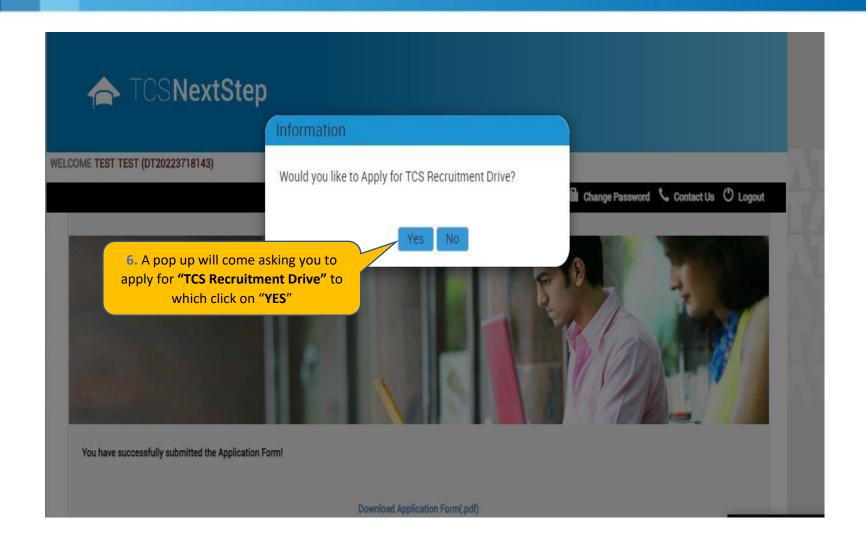
TCS Application Status

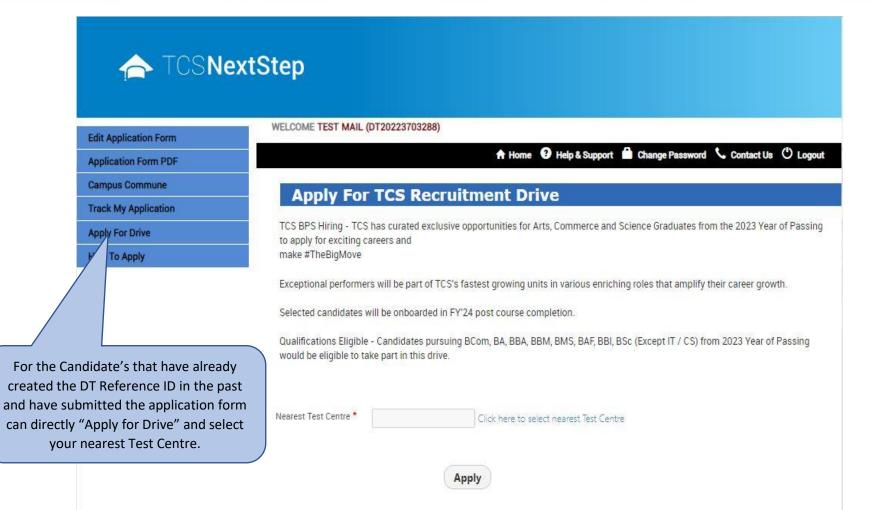
Edit Application Form Application Form PDF Campus Commune My Application To Apply 4. Click on "Track My Application"

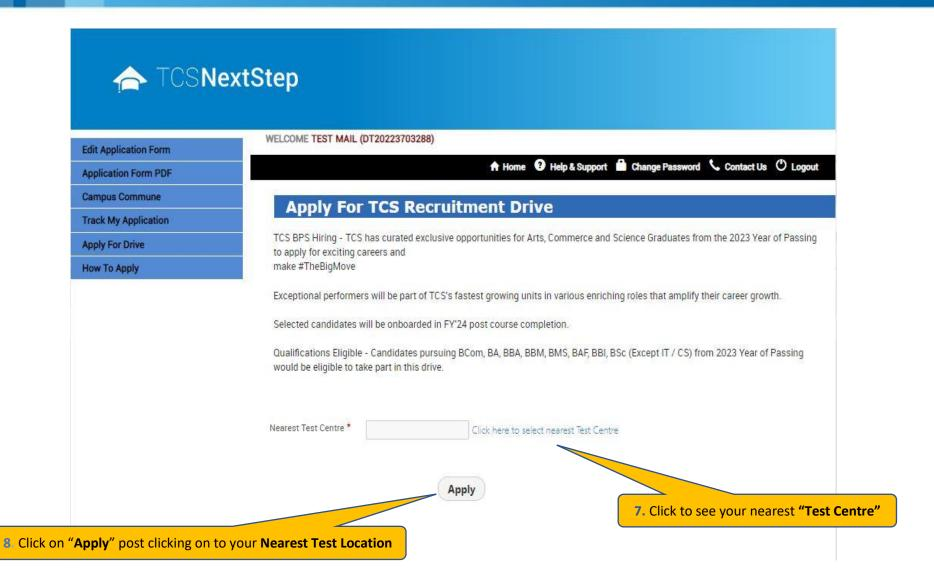
WELCOME SHRUTI SONAWANE (DT20223706377) ♠ Home Help & Support Change Password Contact Us U Logout TCS NextStep Portal

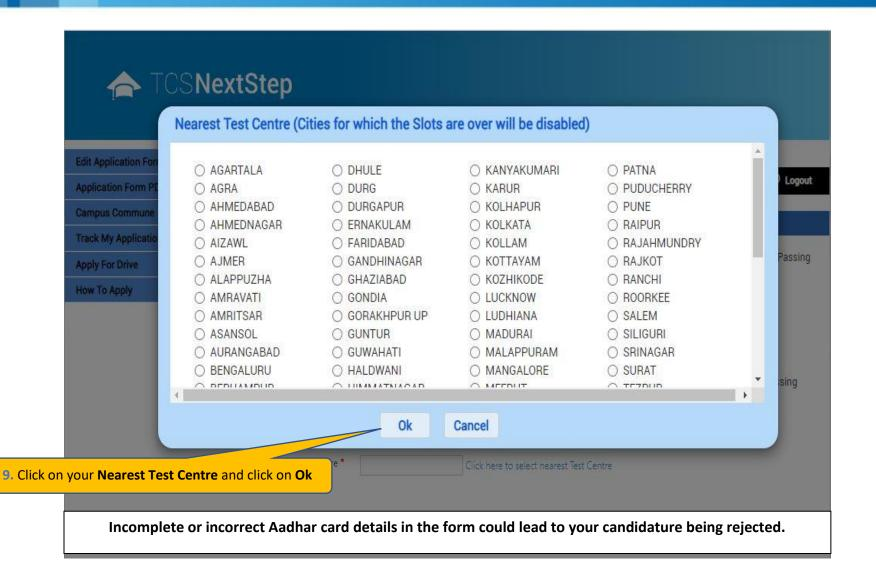
5. Application Status should reflect as **Application Received**

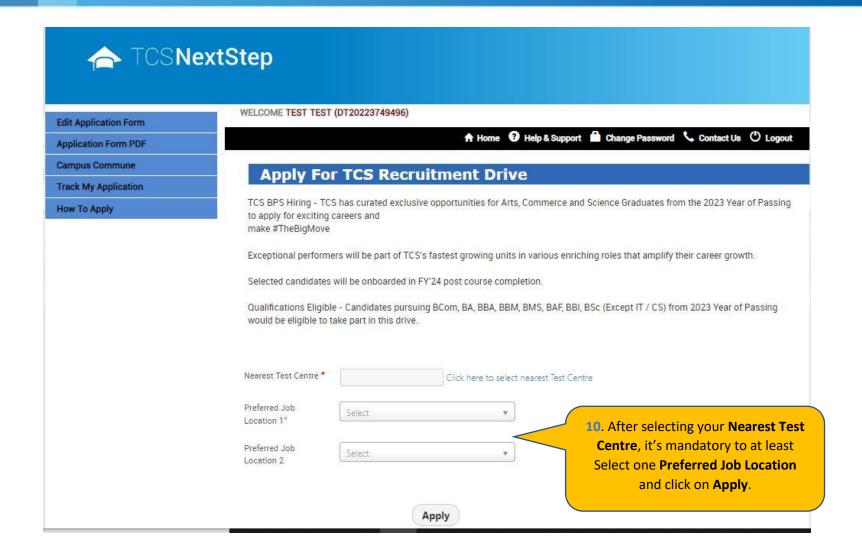
| Activity | Status | Date (DD/MM/YYYY) |
|------------------------|----------------------|-------------------|
| Application Received | Application Received | 09/12/2022 11:59 |
| Candidate Registration | Registered | 08/12/2022 15:28 |

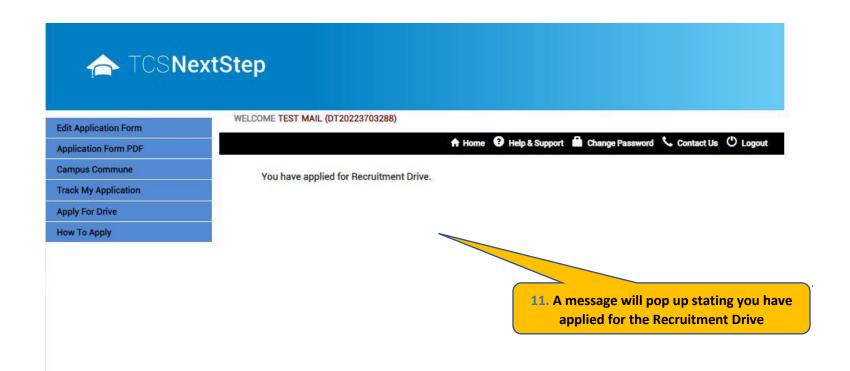












TATA CONSULTANCY SERVICES

Experience certainty.



Thank You